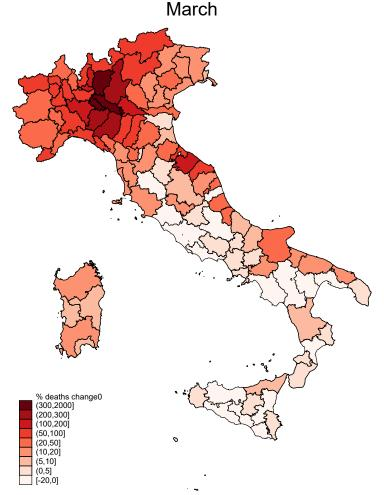
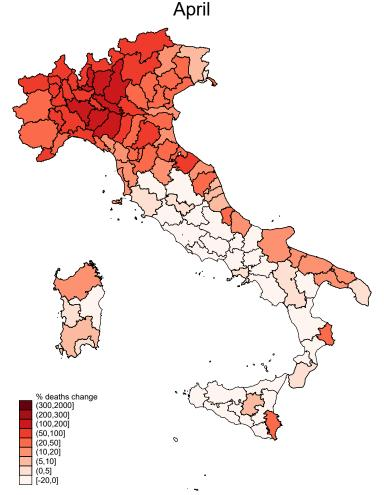
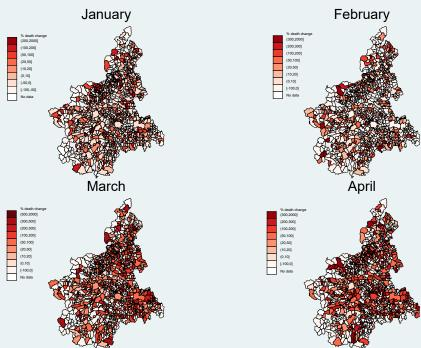


February % deaths change (300,2000] (200,300] (100,200] (50,100] (20,50] (10,20] (5,10] (0,5] [-20,0]



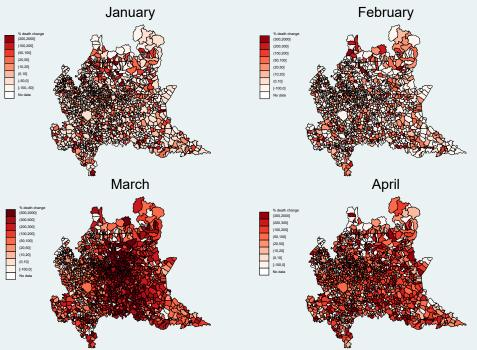


#### **Piemonte**

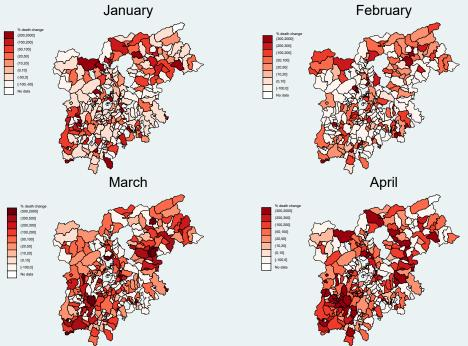


#### Valle d'Aosta January February (200.2000) (200,300) (50,100) (100.200) (20,50) (50,100) (10,20) (10,20) (-50,0) (0,10) [-100,0] March April % death change (200,300) (100,200) (200,300) (50,100) (100,200) (20,50)(50,100) (10,20) (20,50) (0,10)(10,20) [-100,0] (0, 10]No data No data

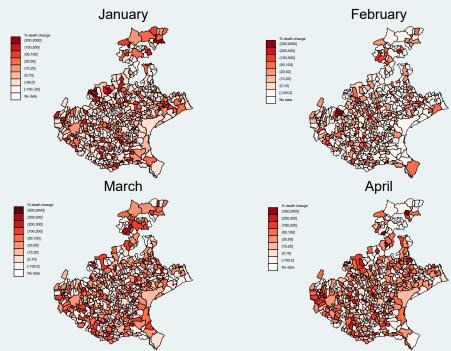
### Lombardia



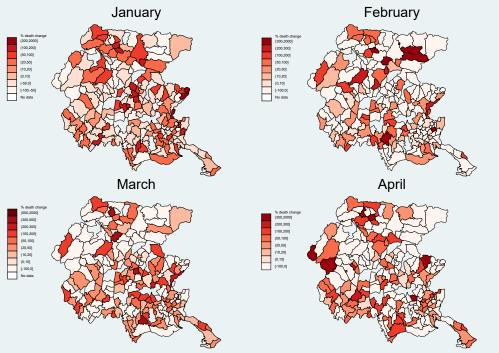
# Trentino Alto Adige



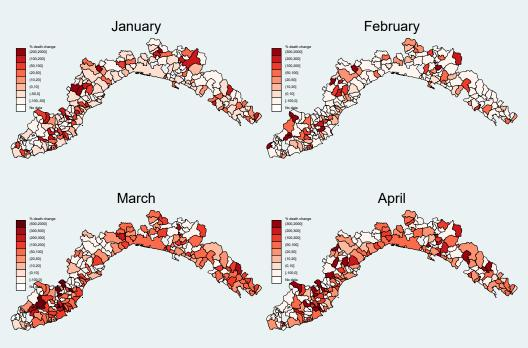
#### Veneto



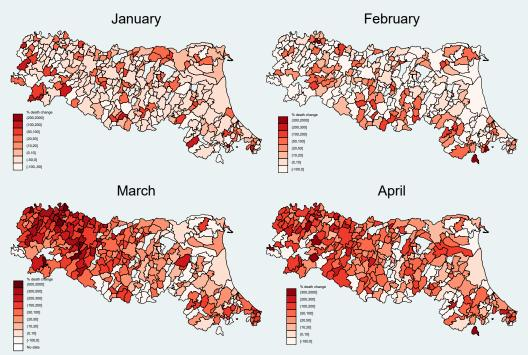
# Friuli Venezia Giulia



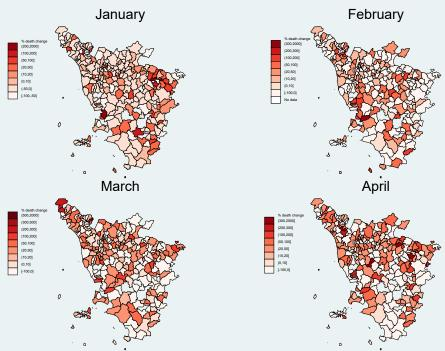
# Liguria



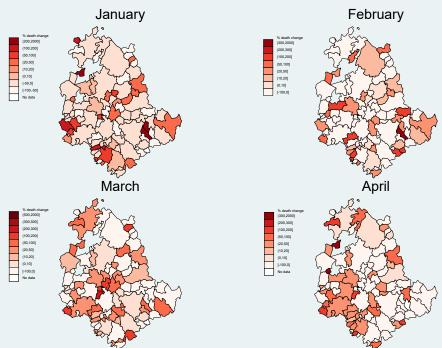
# Emilia Romagna



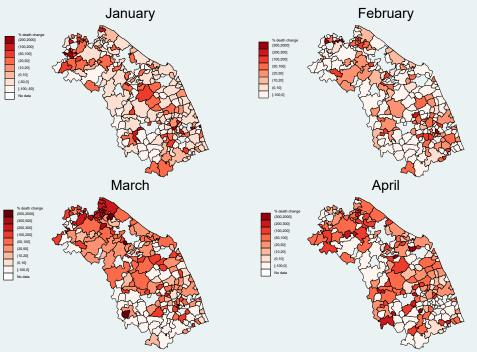
#### Toscana



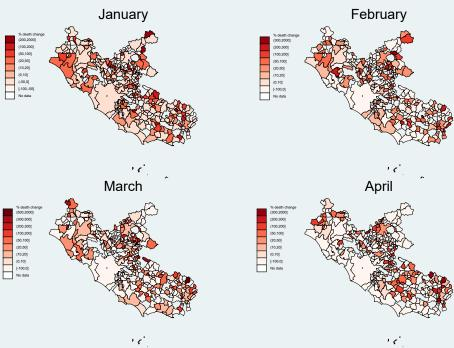
### **Umbria**



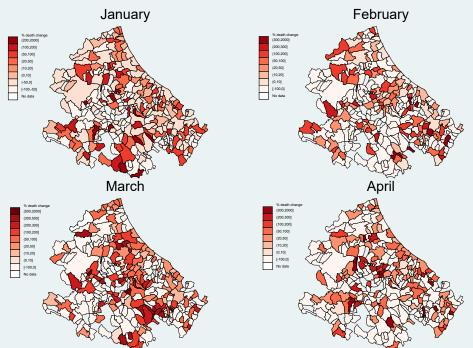
# Marche



## Lazio

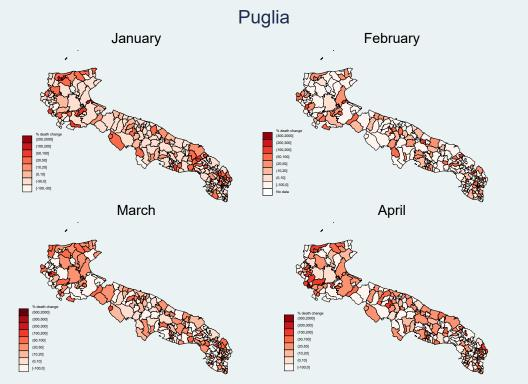


### Abruzzo

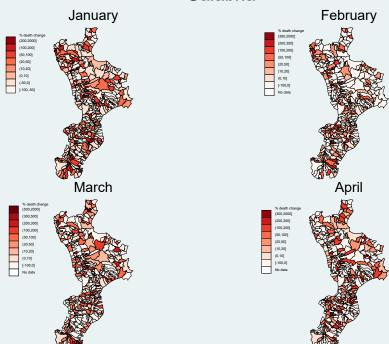


#### Molise January February % death change (200,2000) % death change (300,2000) (200,300] (100.200) (100,200) (20.50) (50.100) (20,50) (10.20) April March % death change % death change (300,2000) (300,500) (200,300) (200.300) (100,200) (100,200) (50.100) (20.50) (10.20)

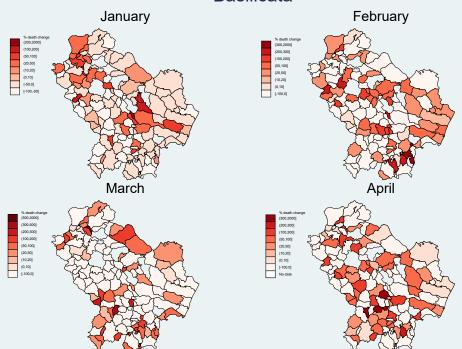
Campania February January % death change (200,2000) (100,200) (200,300) (50,100) (100,200) (50, 100](10,20] (20,50) (10,20](0,10] (-50,0) [-100,-50] [-100,0] No data No data \$04 March April % death change (300,2000) (200,300) (200,300) (100,200) (20,50) (10.20) (0,10) (0,10] [-100,0] [-100,0] No data 30. 30.



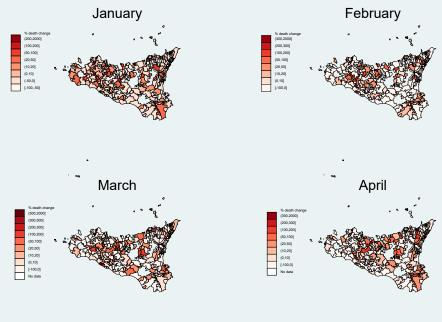
#### Calabria



## **Basilicata**



### Sicilia



# Sardegna

